

# **TECHNICAL SPECIFICATION**

# **Overview**

The Playhouse Theatre does not guarantee that all or any of these facilities or equipment will be available or suitable for the purposes of the visiting company. A visiting company should in all cases check with The Playhouse's Technical Manager to ensure the information contained herein is up to date and correct. Note, some equipment detailed in this document may be temporarily unavailable or incur additional production recharges.

Please be aware of The Playhouse's Health and Safety Policy for Visiting Companies, which details safe systems of work for the theatre, and which forms part of the contract with the visiting company.

# **Address**

High Street Weston Super Mare North Somerset BS231HP

# Contacts

Ben Merrick : Technical Manager Tel : (01934) 611102 Mob : 07976513131 Emal : <u>playhousetechnical@parkwood-leisure.co.uk</u>

Peter Tilke : Deputy Technical Manager Tel : (01934) 611102 Mob: 07867 655580 Emal : <u>playhousetechnical@parkwood-leisure.co.uk</u>



#### WORKING REGULATIONS

It is essential that the following regulations and restrictions are noted by all visiting companies. Please ensure that any relevant personnel are made aware of the following:

Working Time Regulations: Please note that in accordance with Working Time Regulations 1998, an 11 hour break between working shifts must be scheduled for all members of staff.

Furthermore, suitable breaks must be scheduled within shifts to ensure the health and welfare of all staff. If in doubt as regards any aspect of the working schedule please contact the Technical Manager. All schedules must be agreed in advance.

#### Noise at Work Regulations:

Please note that in accordance with the Noise at Work Regulations 1989, the Control of Noise at Work Regulations 2005, and for the benefit and care of all staff and members of the public, The Playhouse Theatre reserves the right to monitor and if necessary limit the sound levels for any given performance.

#### Working at Height Regulations:

The Playhouse Theatre has various rung zarges ladders. Access to the ladders are restricted to rigging, focussing lanterns, gel changes or checking power to moving lights etc. The Playhouse has a number of staff trained in the use of the zarges, competent touring staff that have a safe knowledge of their use will be allowed to use them.

#### Flying:

Any flying operation will require a minimum of two persons to be present. One to fly and one on stage to maintain safety and a line of communication. For large or complicated shows it may be necessary to provide a loader. Please keep this in mind when setting schedules and crewing levels for any production.

#### Loading and Unloading

Load-in / dock doors Main Loading doors and stage access are to the rear of the building (SR) as you enter Market Lane to the rear there is a loading bay which can accommodate 1x Trailer, or 2x vans. Trailers & vans may be left in the loading bay on the dock door. However all cars in the loading bay are left at their own risk.

The Playhouse Theatre Code of Practice for loading / unloading Staffing: The visiting company must ensure that a competent person is appointed to supervise the unloading and loading of the truck(s) or wagon(s). ALL crew will be competent, well rested at the beginning of the shift, and sober. ALL crew will follow The Playhouse Theatre requirements for Personal Protective Equipment and will wear protective footwear throughout any loading or unloading. Sufficient crew must be provided or requested of The Playhouse Theatre in advance. If loading/unloading is deemed unsafe as a result of insufficient crew, The Playhouse Theatre reserves the right to delay any unsafe activity until such time as additional crew can be deployed. Loading/unloading The visiting company will have ensured the truck is safely packed, with no dangerously balanced items at risk of falling and injuring any member of any crew.

#### **PRESENTATION OF PRODUCTIONS:**

Lighting for auditorium seats; The house light levels have been preset to comply with the minimum light output regulations enforced by the local authority, and so the auditorium cannot have a complete blackout. This means the fire exit signs are illuminated at all times. In addition, a small selection of lights essential to audience safety remain at low level at all times.



# **STAGE & STAGE EQUIPMENT**

Stage Dimensions		
Proscenium Opening	9.3m	wide
	5.6m	high
<u>Stage</u>	8.2m	deep
	11m wide	
	10.4deep (with pit up as a forestage)	
<u>Load in door</u>	2.5m wide x 3.5m high	
<u>Grid</u>	13.4	high
<u>Bars</u>	10.9m	Wide (3 Wire Suspension)
<u>Bar Diameter</u>	Gas Barrel 60mm	
Safe Working Load	300kg Evenly Distributed	
<u>Orchestra Pit</u>	8.9m	wide
	2.2m	deep
	1.8m height	

Stage Equipment			
<u>Floor</u>	Dark Sprung Maple		
<u>Rostra</u>	12	8x4 litedeck (heights 6" 1' 18" 2' or 3' )	
<u>Pianos</u>	1	Yamaha C3S Boudoir Grand (Black)	
Music Stands	15		
<u>A Frame ladders</u>	4	Various rung	
Stage armless chairs	65	Red	



Flying Equipment		
<u>Single Purchase</u> <u>Counterweight</u>	<b>30</b> Total <b>22</b> Available	
House Border pulley	1	
Pre wired LX bars	4	Bars (4) - (11) - (18) - (24)
Boarder hemp sets	3	
Hemp sets	1	Back wall
Side masking	2	S/L + S/R

Drapes			
House Border	1	Black serge	
House Tabs	1	Red velour with Gold Fringe	
<u>Tabs</u>	2 Pair	Silver	
	2 Pair	Black	
Masking Legs and Borders	<b>3 Sets</b> Permanently Hung	Black Wool Serge	
<u>Gauze</u>	1	White Sharkstooth	
	1	Black Sharkstooth	
<u>Starcloth</u>	1	Pealight (permanently rigged bar 30)	
<u>Banners</u>	4	White gauze	

Stage Power Supplies		
<u>Three Phase</u>	125a 63a 32a	U/S/R Ceeform RCD Protection (100 miliamp)
Single Phase	16a	U/S/R + D/S/R Ceeform RCD Protection
<u>Sound Power</u>	16a 32a 63a	D/S/L + D/S/R Ceeform RCD Protection



# LIGHTING EQUIPMENT

Control		
ETC Gio@512000 channels and 4 universes of DMX		
Dimmers       216       2.5kw Lite-puter Dimmers		2.5kw Lite-puter Dimmers
	9	2.5w Strong Dimmers
<u>House lights</u>	3	2.5w Strong Dimmers

Front of House Permanent Rig		
Follow Spots       2       Robert Juliat Victors 1800w		
<u>Spot bar Catwalk 1</u>	8	19 degree + iris
Front bar Catwalk 2	14	Cantatas 11/26 1kw

Other Lantern stock & Accessories		
<u>Fresnels</u>	30	743's complete with barndoors.
<u>Parcans</u>	52	Thomas pars CP62
<u>Floor cans</u>	6	Thomas CP621000W
	4	Thomas CP88 500W
Profiles	25	Strand SL 23/50
<u>Floods</u>	5	Coda's 1Kw
	25	500 watt Minuette floods
	2	4 cell Blinders
Intelligent Fixtures	6	Chauvet QWash560z
	6	Chauvet R2 Wash

Various stands, mounting equipment, gobo holders and iris available on request



LX Circuit Positions		
<u>Spot bar Catwalk 1</u>	12 circuits	
Front bar Catwalk 2	24 circuits	
Perches Left & Right	12 circuits (paired across)	
<u>Overstage (across 4 LX bars)</u>	96 circuits	
Stage Dips	24 circuits (paired across)	
<u>Fly floor S/L</u>	24 circuits	
<u>Fly floor S/R</u>	24 circuits	

Auditorium Hanging Positions	
Circle front SWL 100KG	
Perches auditorium right and left	SWL 150KG



# <u>AUDIO</u>

FOH Control		
Behringer X32 Digital Mixer	1	32 Channel - 8 Returns
3.5KW HK Audio PRO Passive Speaker System		
Behringer Europower EP4000 Amp	1	
Behringer Europower EP2500 Amp	4	
Behringer Europower EP1500 Amp	2	
Dual Numark CDN22 2		
50 Way Analogue Multi Sends (20xD/S/L) (10xD/S/R) (10xU/S/L) (10xU/S/R)		
<u>6 Way Analogue Aux Returns</u>		

Loudspeakers & Monitors		
500w Theatre stage monitors4		

Microphones & Di's			
Shure SM58 microphones	10		
Shure SM 57 microphones	2		
AKG SE300 Power Units C/W	3		
<u>CK91 capsules</u>	3		
<u>CK93 capsules</u>	2		
AKG D112 microphones	2		
<u>Sennheiser e602's</u>	4		
EMO System Di Boxes	5		



Radio Microphones		
Trantec UHF S5.5 receivers	10	Rack & Ready (Channel 38)
Trantec UHF S5.5 lapel transmitters	10	(Channel 38)
Trantec UHF S5.5 Hand-held transmitters	6	(Channel 38)

(Note) Radio mics are available with an additional hire charge.

**Communications** 

8 way cue light system

Paging to Backstage Dressing Rooms

CCTV Colour /IR monitor stage (DSM position) D/S/L

6 Canford Headsets and Belt packs.

Fixed Canford Headsets to all areas (LX-SOUND-FOLLOWSPOTS-FLYS)

# AUDIO VISUAL (AV)

Projectors	
1x Sanyo PC56	(Available with additional hire charge)
1x Sanyo PLCXP200	(Available with additional hire charge)



## **GENERAL INFORMATION**

#### **Backstage**

**Touring Sound position**; Rear of the Stalls, 15m from the stage (NOTE, no seats have to be removed)

Zarges Light-alloy multi-function ladder <u>http://www.zarges.com/</u>

#### <u>Orchestra pit:</u>

The orchestra pit can be set in 2 positions 1)Fully Raised in the highest position to create a 2m extra forestage 2)Fully lowered to create a 1.8m pit (Please Note that any other heights the forestage cannot be performed on)

**<u>Fly bars:</u>** All the flybar measurements are taken from the iron line. The measurement from this line to the front of the stage is 600mm, and with the forestage up is 2800mm

**<u>Stage door:</u>** The stage door is unmanned with a coded lock. The combination number will be issued to the visiting company on arrival.

**NOTE**; Amature societies are requested to arrange a member of their own personnel to actively man the security on the stage door.

#### Wardrobe Facilities:

2x Washing machines 2x Tumble Dryers 2x Ironing boards 1x 32a supply

Note, additional costs will occur on some equipment, please get in contact with us to find out more about any costs and what we are able to offer



Dressing Rooms		
<u>Room 1</u>	6 people	Stage Level
<u>Room 2</u>	4 people	Stage Level
<u>Room 3</u>	3 people	1st floor
<u>Room 4</u>	3 people	1st floor
<u>Room 5</u>	3 people	1st floor
<u>Room 6</u>	5 people	1st floor
<u>Room 7</u>	3 people	2nd floor
<u>Room 8</u>	3 people	2nd floor
<u>Room 9</u>	5 people	2nd floor
Band Room	10 people	Understage ( <b>Note</b> , No toilets on this level)
<u>Rehearsal Room</u>	50 people	3rd floor ( <b>Note</b> , No sinks or toilets on this level)
<u>Wardrobe</u>		Understage ( <b>Note</b> , No toilets on this level)

2x Shower facilities are available on level 2 backstage

All dressing rooms are fully accessible, have mirrors, audio show relay and paging calls

Tea & Coffee making facilities are available in the understage basement area.

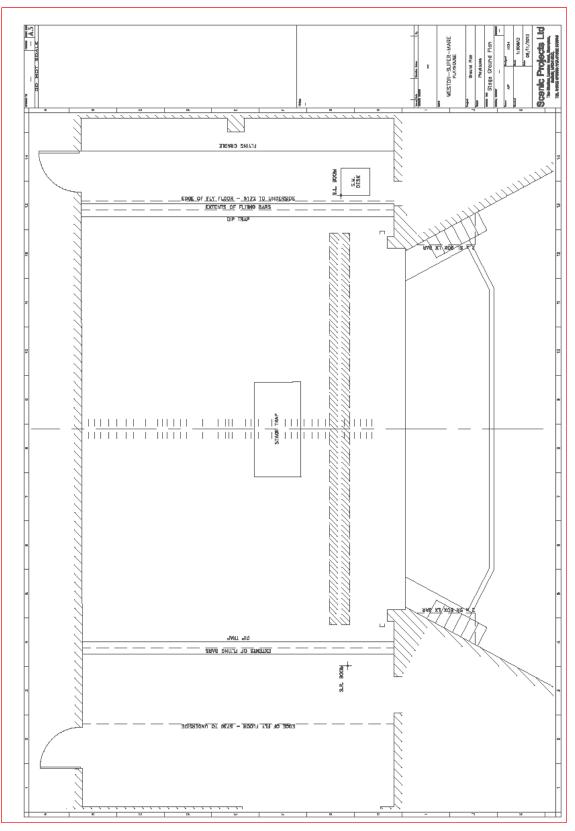
Wifi is available in all areas of the theatre.



# **STANDARD FLY LINE HANGING PLOT**

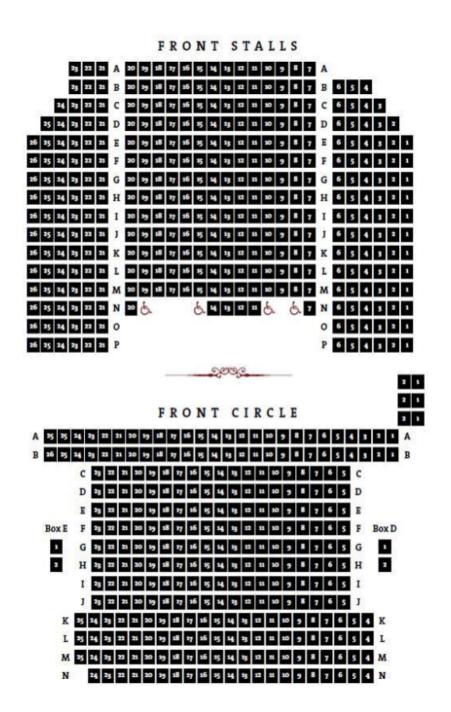
FLY BAR	DESCRIPTION	DISTANCE FROM IRON LINE
	<u>UPSTAGE</u>	
<u>30</u>	STAR CLOTH	7600mm
<u>29</u>		7450mm
<u>28</u>		7420mm
27		7000mm
<u>26</u>		6750mm
<u>25</u>		6550mm
<u>24</u>	LX 4 (PERM)	6100mm
<u>23</u>	BLACK LEGS	5800mm
<u>Hemp</u>	BLACK HEADER (PERM)	5750mm
22		5600mm
<u>21</u>		5450mm
<u>20</u>		5300mm
<u>19</u>		5150mm
<u>18</u>	LX 3 (PERM)	4650mm
<u>17</u>	BLACK LEGS	4250mm
<u>Hemp</u>	BLACK HEADER (PERM	4200mm
<u>16</u>		4100mm
<u>15</u>		3900mm
<u>14</u>		3700mm
<u>13</u>		3500mm
<u>12</u>		3300mm
11	LX 2 (PERM)	2850mm
<u>10</u>	BLACK LEGS	2500mm
<u>Hemp</u>	BLACK HEADER (PERM)	2350mm
2		2250mm
<u>8</u>		2050mm
Z		1900mm
<u>6</u>		1600mm
5		1400mm
<u>4</u>	LX 1 + CINEMA SCREEN (PERM)	900mm
<u>3</u>	FALSE PROS	650mm
Pulley	HOUSE BLACK HEADER (PERM)	550mm
2		400mm
1	HOUSE TABS (PERM)	250mm

# **STAGE PLAN**





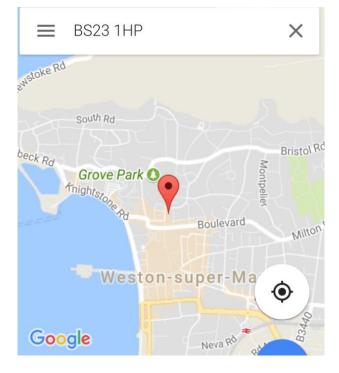
#### **AUDITORIUM PLAN**





#### LOCAL MAPS





# What 3 Words

**Stage Door -** yappy . horns . friday **Box Office -** manage . hooks . lands



# **Effects**

ALL SPECIAL EFFECTS MUST BE REQUESTED AND APPROVED IN ADVANCE as

they may require alterations to automated fire and smoke alarm systems and special local authority licensing approval.

\*The use of oil based hazers/crackers is not permitted at The Playhouse\*.

# Microphones:

Wireless UHF equipment : The Playhouse Theatre currently holds a license for use of radio mic equipment in Channel 38.

This license is for all in-house radio mics onsite, not just on the main stage. Visiting companies must check in advance of their visit to ensure that all radio equipment will be clear of interference and are advised to license their own frequencies.

If The Playhouse Theatre is required to license additional frequencies for the use of its own equipment as a result of visiting companies' requirements, this will be charged to the company at the annual rate set by JFMG and must be paid in advance of any re tuning. The Playhouse Theatre reserve the right to charge any additional costs incurred as a result.

# Reporting;

Any and all accidents MUST be reported immediately to a member of The Playhouse Theatre Management or crew, who will ensure that the relevant personnel are informed immediately, in order that all Health and Safety procedures can be followed.

Near misses MUST be reported to the Technical Manager and to the visiting company's Technical Director / Company Manager.

In both instances, an accident / incident / Near Miss form, must be completed and signed.



# Code of practice for get-ins and get-outs: local residents

The Playhouse Theatre is situated near residential areas. It is essential to the nature of our business that we sometimes have to work late at night or during the early hours of the morning (unsociable hours for noise disturbance). We recognise the importance of good relations with our neighbours and are committed to developing and maintaining them.

This Code of Practice will be followed by all staff employed by The Playhouse Theatre. We will also endeavour to ensure that staff employed by visiting companies or their agents follow it.

The Playhouse Theatre does not own or operate any vehicles, but drivers of vehicles owned by visiting companies or their agents will be asked by The Playhouse Theatre staff to:

# Turn off their engines where possible to reduce emissions and noise pollution.

Keep truck movements, including all arrivals and departures, to a minimum during unsociable hours.

### In addition:

All staff must comply with The Playhouse Theatre's Health and Safety Code of Practice for loading and unloading of vehicles.

All complaints from neighbours will be dealt with courteously. Wherever possible, the cause of the complaint will be dealt with immediately. A report of the complaint will be made to the Technical Manager by the member of staff who dealt with the complaint.

Any suggestions, from staff or from residents, regarding amendments or improvements to this code of practice will be passed to the General Manager for consideration.

We look forward to welcoming you to our venue, and hope you enjoy your stay with us.